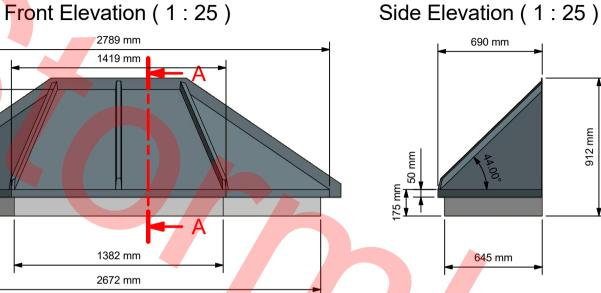
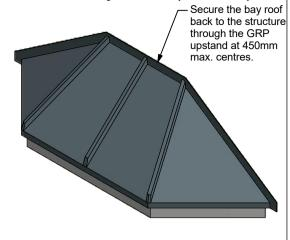
Auxiliary View (1:30)

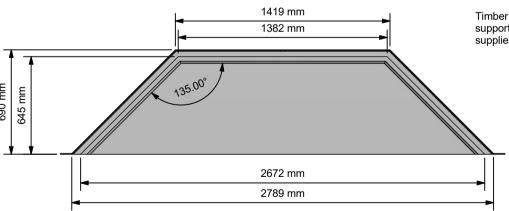




912 mm

A-A (1:25)

Reflected Plan Elevation (1:25)



Timber frame including roof support baffles and insulation supplied and fitted by Stormking.

A.1		1st Production Issue		21/09/2020	PΟ
Α		1st Issue		21/09/2020	PΟ
REV	\ 	DESCRIPTION		DATE	AUTHOR

REVISION HISTORY									
Approved	Date	Drawing 0000 000		200					
DP		Number	3390-33P						
/lanuf. App	Manuf. App	Sheet	Of	Revision					
DP	21/09/2020	1	1	A.1					

	Description
7	GRP Pitched Lead Effect Splay
	Bay Roof
	2789mm x 690mm

	Designed by	Date	Manufacture Notes
Effect Splay	Dan Priest	21/09/2020	1. New
	Scale	Checked	
		RS	

Amington Point, Sandy Way, Amington Ind. Est, TAMWORTH, Staffordshire. B77 4ED

836 mm